APD1250P

BPerkins





1250KVA / 1000KW POWERED by PERKINS

DIESEL GENERATING SET 400/230 V - 50 Hz

	MODEL		APD1250P
Power Pf. 0.8	Standby	kVA	1250
		kW	1000
	Prime	kVA	1125
		kW	900

Standby: Continuous running at variable load for duration of an emergency. No overload is permitted on these ratings. In accordance with ISO 3046. Prime: Continuous running at variable load for unlimited periods with 10% overload available for 1 hour in any 12 hour period. In accordance with ISO 8528,ISO 3046.

- ✓ High quality, reliable and complete power unit
- ✓ Compact design
- ✓ Easy start and maintenance possibility
- Every generating set is subject to a comprehensive test program which includes full load testing, checking and provision of all control and safety shut down functions testing
- ✓ Fully engineered with a wide range of options and accessories: Canopy, sound proof canopy and on-road trailer





ENGINE

PERKINS				
Model		400830TAG3		
Engine Power Output	kWm	1105		
at rated rpm	HP	1481		
Aspiration and Cooling		Turbocharged		
Total Displacement	Litre	30,561		
No. of Cylinders and Build		8; in-line		
Engine Speed	rpm	1500		
Bore and Stroke	mmxmm	160×190		
Compression Ratio		13:1		
Governor		Electronic		
Fuel Consumption at full load	L/hr	244		
Fuel Tank Capacity	Litre	open: N/A / canopy:1500		
Oil Capacity	Litre	153		
Coolant Capacity	Litre	140		
Radiator Cooling Air	m³/min	1176		
Air Intake – Engine	m³/min	96		
Exhaust Gas Flow	m³/min	240		

✓ Heavy duty Perkins diesel engine

✓ Four stroke, water cooled, turbocharged

✓ Direct injection fuel system

✓ Electronic Governor system

- ✓ 12/24 V D.C. starter and charge alternator
- ✓ Replaceable fuel filter, oil filter and dry element air filter
- ✓ Cooling radiator and fan

Starter battery (with lead acid) including Rack and Cables \checkmark

Flexible fuel connection hoses and manual oil sump drain valve \checkmark

- ✓ Industrial capacity exhaust silencer and steel bellows
- Jacket water heater(at automatic models)
 Operation manuals and circuit diagram documents

ALTERNATOR

Design	Brushless single bearing, revolving field
Stator	2/3 pitch
Rotor	Single bearing, flexible disc
Insulation System	Class H
Standard Temperature Rise	125 - 163°C Continuous
Exciter Type	Self Excited
Phase Rotation	A (U), B (V), C (W)
Alternator Cooling	Direct drive centrifugal blower fan
AC Waveform Total Harmonic Distortion	No load < 1.5%. Non distorting balanced linear load < 5%
Telephone Influence Factor (TIF)	<50 per NEMA MG1-22.43
Telephone Harmonic Factor (THF)	<2%

✓ Brushless, single bearing system, flexible disc, 4 poles

✓ Insulation class H

✓ Standard degree of protection IP21 (*IP22/IP23 is available.)

✓ Solid state Automatic Voltage Regulator

✓ Self-exciting and self-regulating

✓ Stator winding with 2/3 pitch for improved harmonics

✓ Impregnation with tropicalised epoxy varnish

CONTROL SYSTEM

Control supervision and protection panel is mounted on the genset base frame. The control panel is equipped as follows:

1. Auto Mains Failure Control Panel

Panel equipments:

- ✓ Control with AMF module
- ✓ Static battery charger
- ✓ Emergency stop push button

a) Generating set control module DSE 7320 features:

- ✓ The module is used to monitor a mains supply and starts and stops a standby generating set
- ✓ Micro-processor based design
- ✓ Automatic control of mains and generator contactors
- ✓ Monitors engine performance and AC power output
- ✓ LED alarm indication
- ✓ Front panel configuration of timers and alarm trip points
- ✓ Easy push button control STOP/RESET - MANUAL –TEST- AUTO – MUTE ALARM – START
- b) Metering via LED display:
- ✓ Generator Volts (L-L / L-N)
- ✓ Engine oil pressure (PSI-Bar)
- ✓ Generator Ampere (L1,L2,L3)
- ✓ Engine temperature (° C&° F)
- ✓ Generator Frequency (Hz)
- ✓ Plant battery volts
- ✓ Engine hours run
- ✓ Mains Volts (Ph-Ph/Ph-N)
- ✓ Generator kVA, kWh
- ✓ Generator kW as % of rated kW setting
- ✓ Generator Cos (σ)

2. Power Outlet Terminal Board Mounted on the Genset Base Frame

OPTIONAL EQUIPMENTS

Diesel Engine

✓ Oil heater

Alternator

- ✓ 3/4 Pole Output Circuit Breaker
- ✓ Anti-condensation Heater

Panel

- ✓ Charge ammeter
- ✓ Transfer Switch 3 Pole
- ✓ Transfer Switch 4 Pole
- ✓ Earth Fault ,single set



DSE 7320

c) Alarms:

- ✓ Over and Under Speed
- ✓ Low and High Battery Volt.
- ✓ Start and Stop Failure
- ✓ Charge fail
- ✓ Over Current
- ✓ Under / Over Generator Voltage
- ✓ Low Oil Pressure
- ✓ Emergency stop
- ✓ High engine temperature
- ✓ kW overload
- ✓ Unbalanced load
- ✓ Independent earth fault trip

d) LED indications

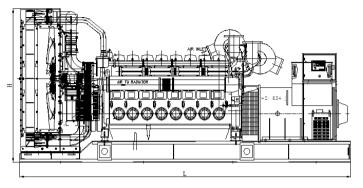
Four configurable LED's like:

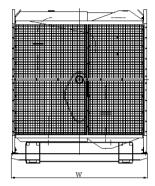
- ✓ Mains available
- ✓ Generator available
- ✓ Mains on load
- ✓ Generator on load

Accessories

- ✓ Bulk fuel tank
- ✓ Automatic filling system
- ✓ Fuel-water separator filter
- ✓ Low fuel level alarm
- ✓ Residential silencer
- ✓ Enclosure or sound proof canopy
- ✓ Trailer
 - ✓ Manual oil drain pump
 - ✓ Tool kit for maintenance

CHASSIS





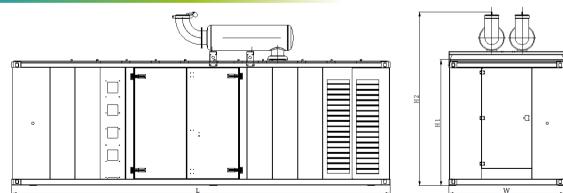
The complete gen-set is mounted as whole on a heavy-duty fabricated, steel base frame
 Anti-vibration pads are fixed between the engine/ alternator feet and the base frame

- ✓ Base frame design incorporates an integral fuel tank (Up to 1000 kVA)
 ✓ The generating set can be lifted or carefully pushed / pulled by the base frame
- ✓ Dial type fuel gauge and drain plug on the fuel tank
- ✓ Forklift pockets within base frame (up to 500kVA)

DIMENSIONS

OPEN TYPE						
DIMENSIONS (LxWxH)	mm	4650*2200*2000				
DRY WEIGHT	kg	7000				
SOUN	D ATTENU	ATED TYPE				
SOUN DIMENSIONS (LxWxH)	D ATTENU	ATED TYPE 7500*2300*3510				

CANOPY



All canopy parts are designed with modular principles

- Without welding assembly ✓
- Doors on each side
- All metal canopy parts are painted by electrostatic √ polyester powder paint
- Exhaust silencer is protected against environment influences Thermally insulated engine exhaust system ✓
- ✓ Emergency stop push button is installed outside of the canopy
- Easy lifting and moving ✓
- ✓ Easy maintenance and operation